Company Presentation

tonies SE | May 2025



Content



Introduction to tonies SE Q1 2025 Results FY 2024 Results Sustainability **Appendix**

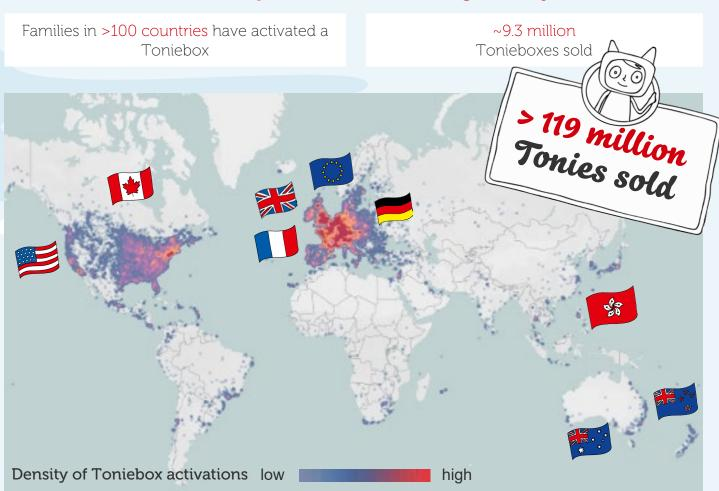
Introduction to tonies SE



tonies: We have built the largest interactive audio experience platform for children in the world



We are the #1 audio platform for kids globally



We have unparalleled stickiness

~270 min Ø weekly playtime¹ NPS of 77 in the US²



Q1 2025 performance at a glance!



Results:

Revenue: EUR 97m (+24% /+22%cc)

DACH: EUR 39m (-3% /-3%cc)


NA: EUR 40m (+42% /+37%cc)

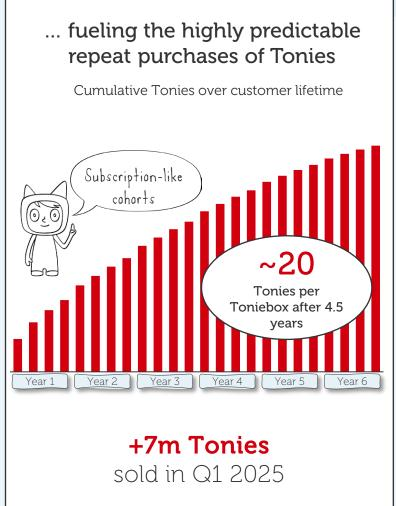
ROW: EUR 19m (+81% /+79% cc)

As of Q1 2025, we will show growth rates in constant currency

Outlook:

No guidance for FY 2025 until we have sufficient visibility on tariffs





Note: Company data end of Q1 2025 tonies®

Key investment highlights



Huge market opportunity

Newly created multi-billion Euro product category tapping into adjacent connected audio, streaming as well as kids gaming and toys segments



Pioneer with category-defining offering as first device in the kid's room, high brand loyalty and differentiating value proposition, leveraging first-mover advantage



Tech-enabled business model

Scalable, asset-light razor-blade business model, building on continuously growing installed base and data-driven content creation

Brand ovalty

Beloved DTC brand with a fast-growing and highly loyal fanbase, anchored by the unique tonies experience and its proprietary ecosystem



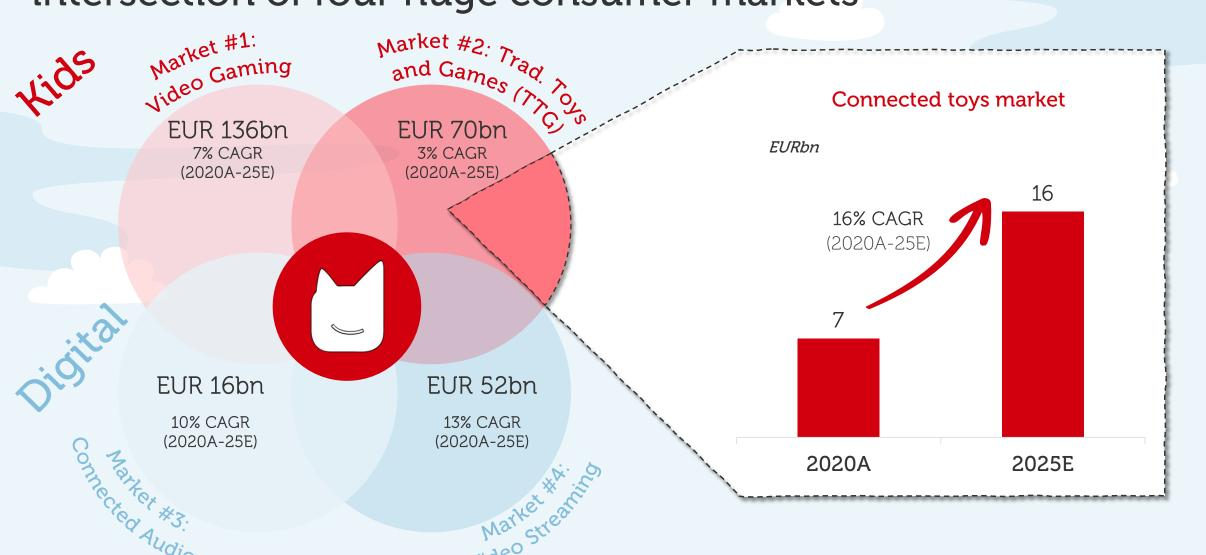
Track-record of outstanding growth and proven profitability backed by an active and sticky customer base and attractive unit economics

Accelerated growth

Clear building blocks for sustainable growth as part of strategic roadmap, utilizing tonies' tech platform for further global expansion

We have created a new multi-billion Euro category in the intersection of four huge consumer markets





Superior content distribution requires proprietary tech platform



Gaming











Toniebox is the first connected device to enter the child's room





































Video Gaming







Audio Streaming





Video Streaming







Our business model is based on a tech-driven, highly scalable DTC platform, leveraging our proprietary ecosystem





Toniebox

Central platform for the ecosystem



EUR 99.00









Proven business model with clear focus on value creation





Data-driven content production

Distribution

Contract manufacturing Third party licensing

Proprietary content creation

Go-to-market































Highly scalable backend enabling lock-in effect

Third party licenses relevant for majority of Toniesfigurines revenue – share of own productions rises



Audio-Content

Own

Licensed

OWN





Licensed

Figurir

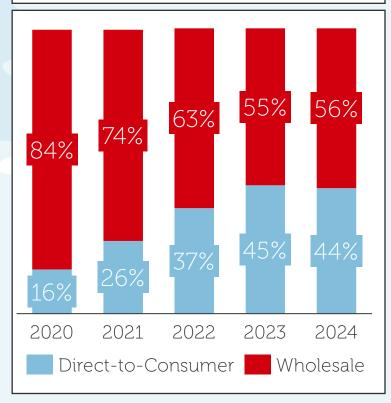




Distribution: Strong omni-channel mix with increasing DTC-share



Channel Mix



Wholesale Strong Retail Partners Xybul BARNES & NOBLE Argos **Media** Markt SATURN Walmart > KOHĽS software partner **7 Thalia**

Direct-to-Consumer





customer data...



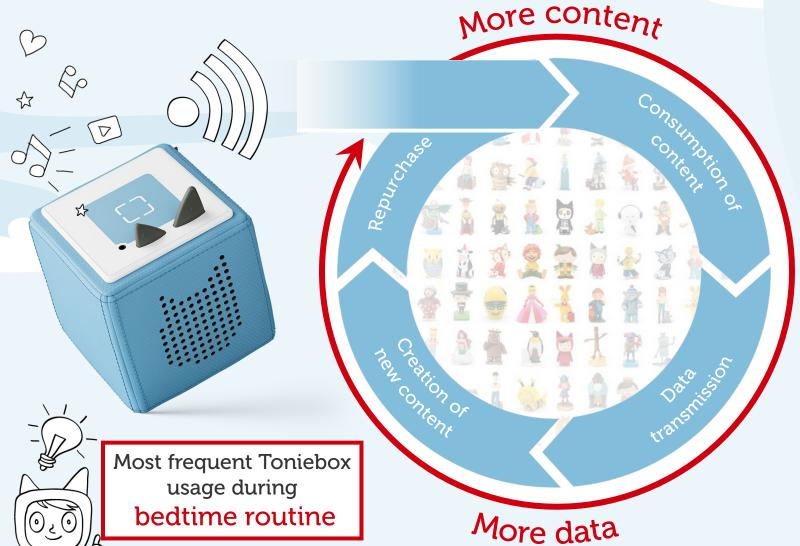
Thanks to being data-driven, we understand our users

...what they listen for, where and when

...how often and how long they listen for

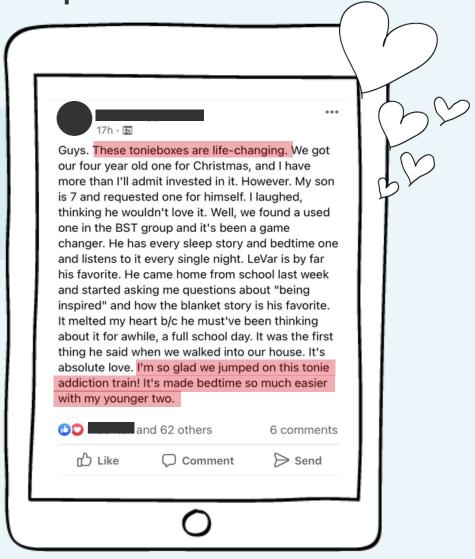
...how many users share a box

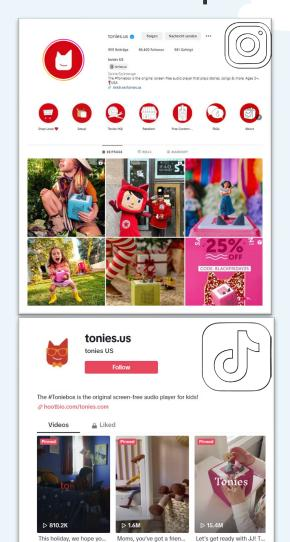
...how intense they engage with the platform



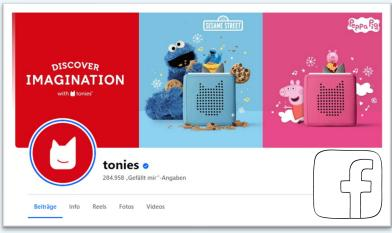
We have truly excited customers that actively seek inspiration and information about our products








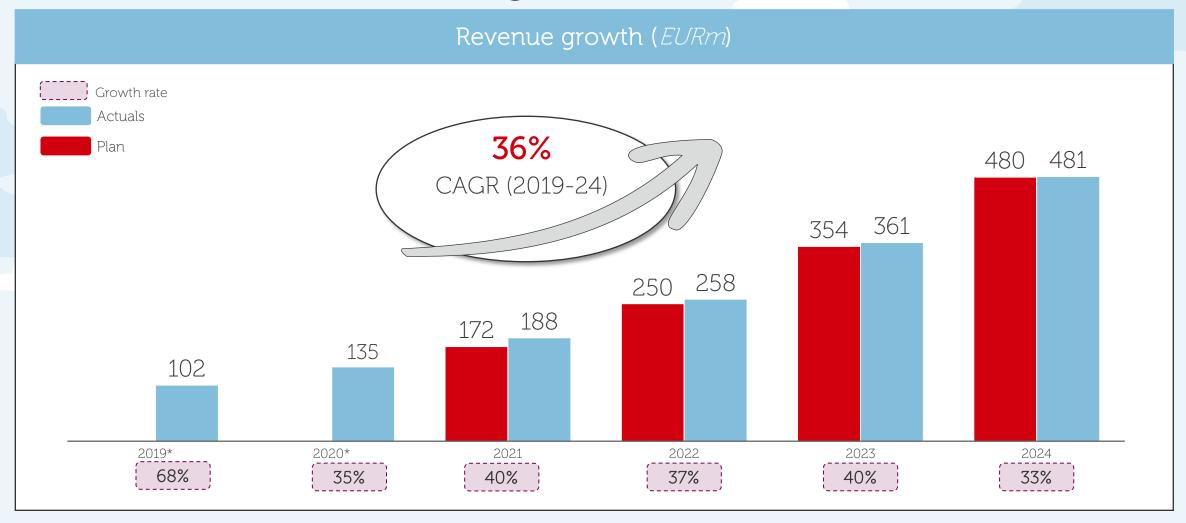






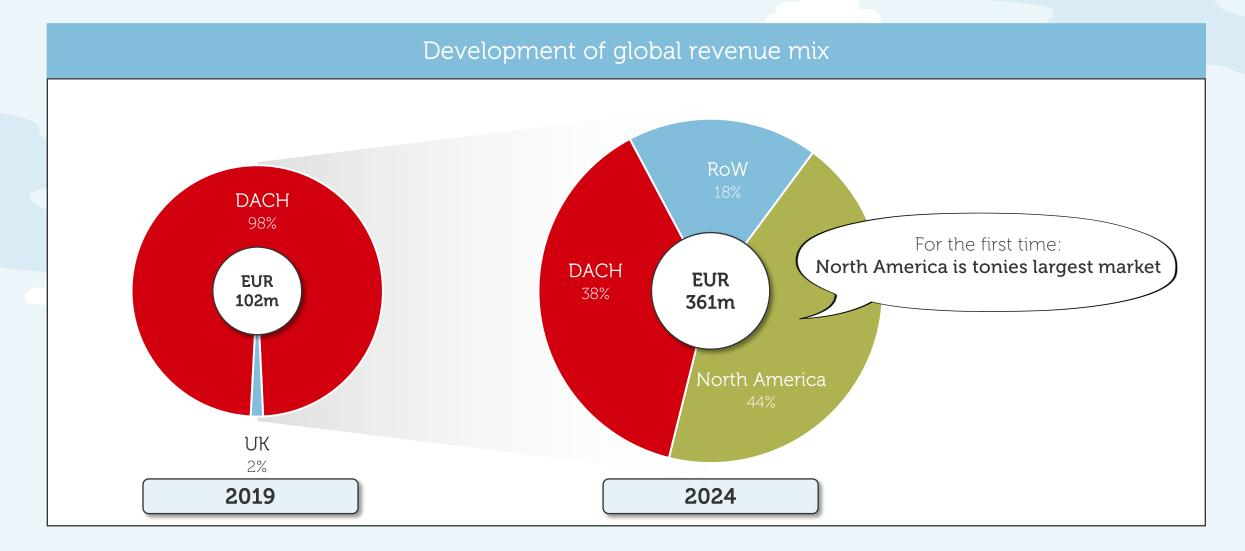
Our highly loyal and continuously growing customer base drives sustainable revenue growth





We replicate our proven DACH success story globally





Strong and highly predictable cohorts drive growth (as of Dec 31, 2024)



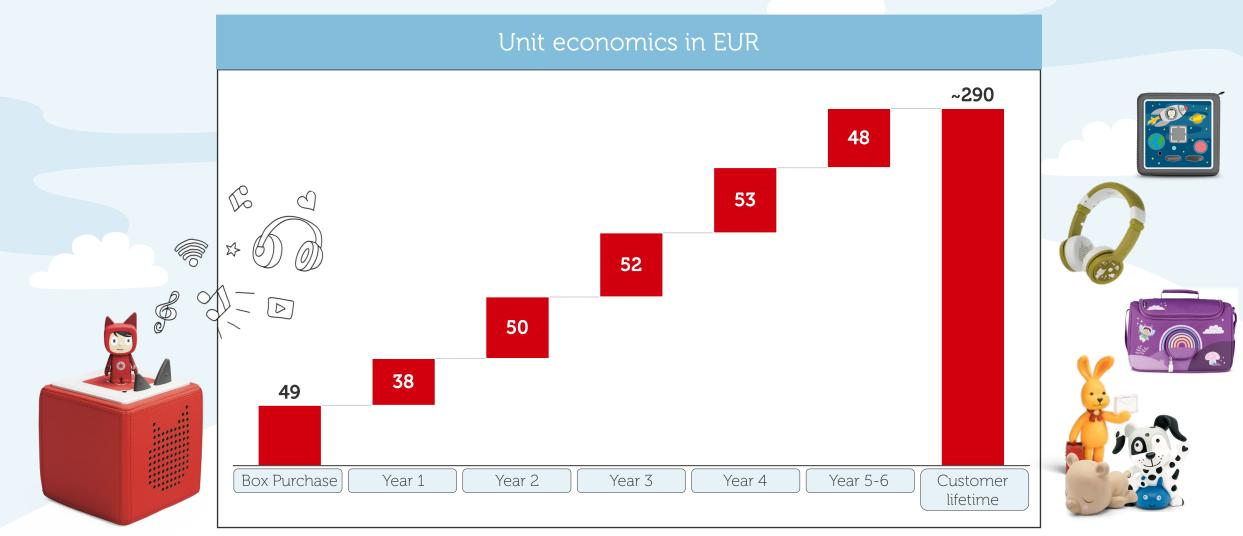
Cumulative Tonies figurines purchased per Toniebox



Sales since launch in Q4 2016 >119m Tonies figurines sold ~9.3m Tonieboxes sold

Our strong unit economics are the backbone of our profitable business model





Our scalable business model will drive future profitability

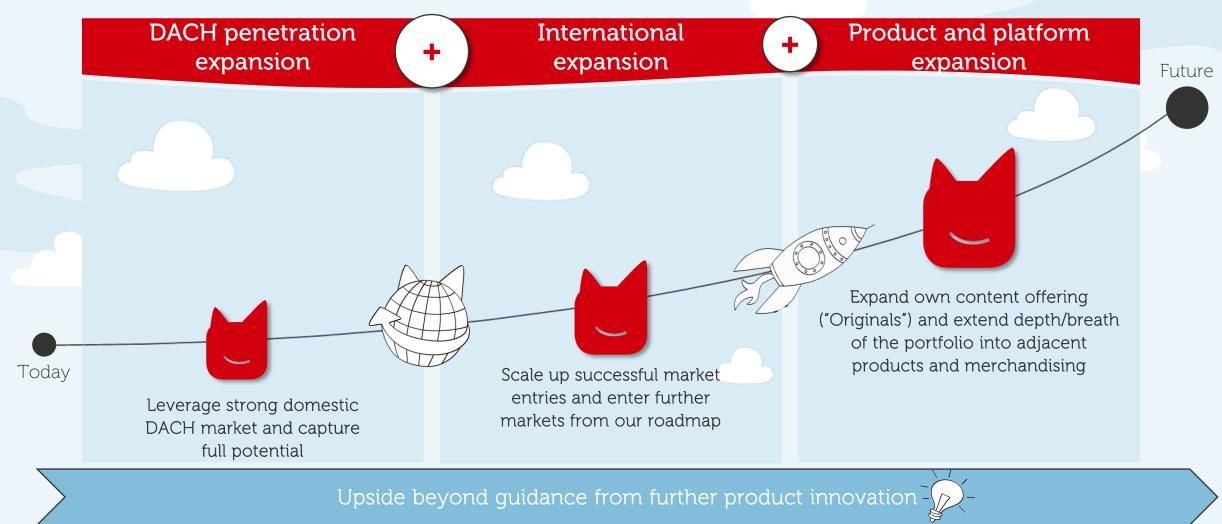


(medium term targets from IPO)

	2019(HGB)	2020(IFRS)	2021(IFRS)	2022(IFRS)	2023 (IFRS)	2024 (IFRS)	IPO: Group medium-term
Gross margin before licenses	44.6%	50.1%	54.1%	53.9%	61.6%	62.1%	~70%
Licensing costs	-17.6%	-17.8%	-18.7%	-12.3%	-10.1%	-11.4%	~-12%
Gross margin after licenses	27.0%	32.4%	35.4%	41.7%	51.6%	50.7%	~58%
Fulfillment costs	-11.8%	-12.6%	-14.1%	-14.5%	-16.3%	-16.2%	~-18%
Contribution margin	15.2%	19.7%	21.3%	27.2%	35.3%	34.5%	~40%
Marketing expenses	-1.2%	-3.9%	-9.8%	-9.7%	-8.2%	-8.6%	~-13%
Personnel expenses	-6.6%	-9.0%	-13.3%	-12.7%	-11.9%	-11.2%	~-7%
OPEX	-6.1%	-8.8%	-8.2%	-10.4%	-13.8% ¹	-11.2%	~-5%
Own work capitalized	-	-	-	-	0.4%	0.3%	-
Other Result	2.3%	1.8%	2.0%	3.3%	2.3%	3.1%	-
Adj. EBITDA margin	3.6%	-0.2%	-8.1%	-2.4%	4.0%	7.5%	~16%

We are ready to capture multi-dimensional growth opportunities





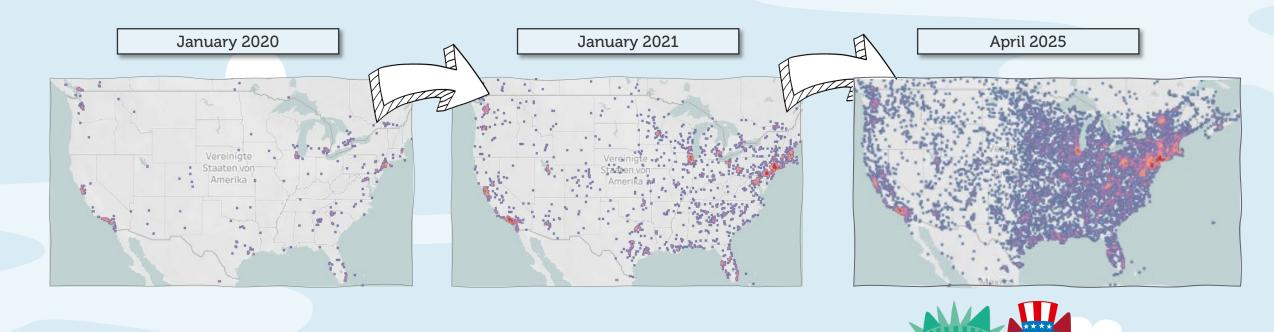
US with continued excellent traction since launch



We were in the US even before market launch

Since then, we have conquered all **50 states...**

...and significantly increased our market penetration







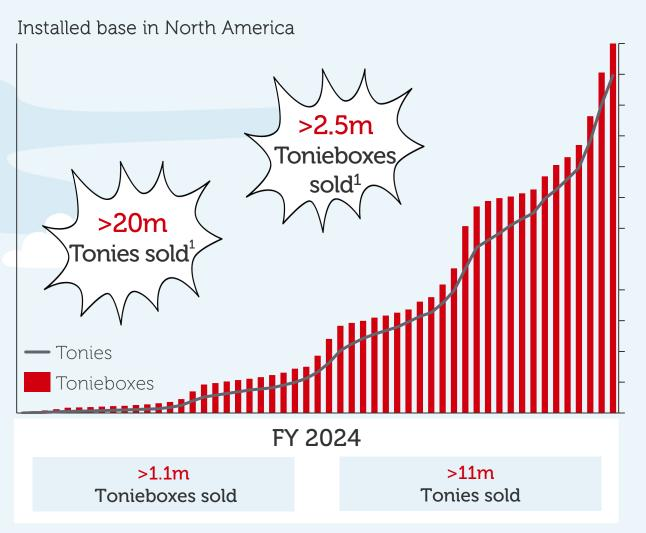
We have proven product fit in North America





Just as planned: North America is our largest market now





~119% CAGR² - strong growth trajectory since launch

EBITDA breakeven in 2024, while growing revenue 50% yoy

Penetration still low – we still have major room to grow!

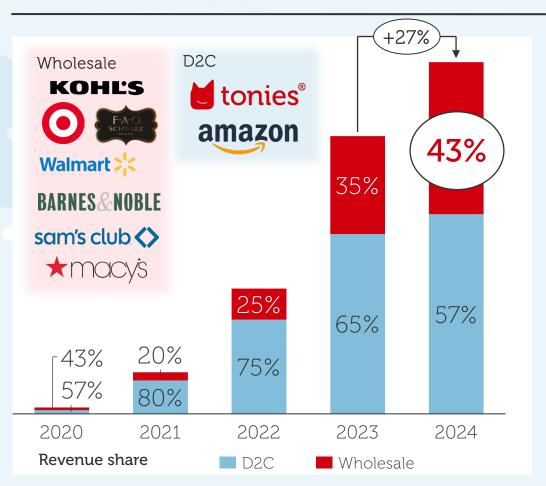
¹ Since launch in August 2020

² Since first full fiscal year of operations in 2021

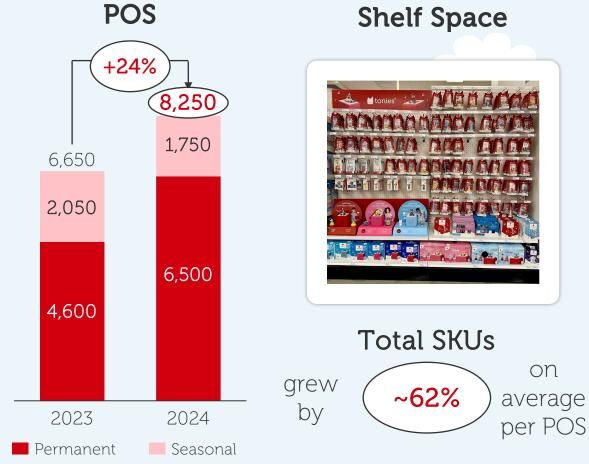
North America: we grow our wholesale channel through POS and Shelf Space expansion to fuel volume growth



A channel mix...



... shifting with a growing wholesale presence



US wholesale is expanding continuously: We have successfully proven our potential to Target and Walmart





Exemplifying our successful retail evolution

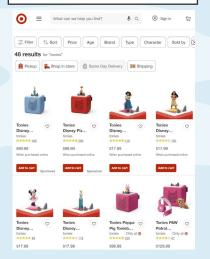
2020 2021 2022 2023 2024

Online only

Seasonal listings in 400 stores in Q4

>1,000 stores with half-end caps

>1,500 stores with full-end caps >1,750 stores & doubling shelf space in >1,300 stores





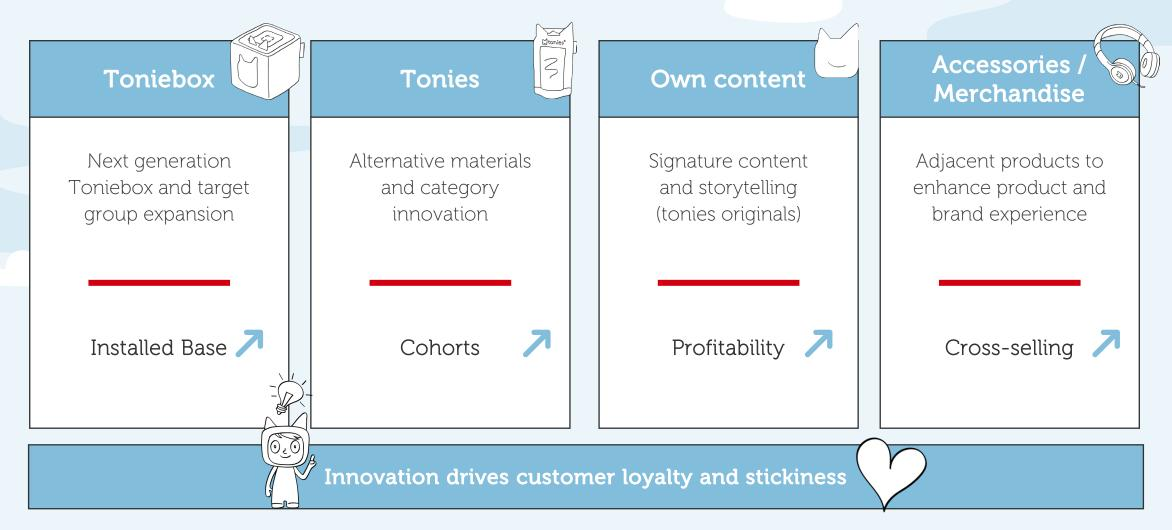






Improving our platform and product offering to satisfy and grow our fanbase is a key element of our strategic roadmap





Q1 2025 Results

Q1 2025 has been a successful start into the year...



Our value levers:



Internationalization



Gross margin expansion



Own content/IP



Product/channel mix



Operating leverage

Today's focus:



International expansion



Product



US Tariff Response



UK: Major milestone of >1m

Tonieboxes sold



FR: Achieved pole position¹ in just 3 years



ANZ: Increasing POS footprint since launch in Q3 2024



US: 2nd largest dollar growth property & dollar growth corporate manufacturer within Preschool Toys in the US 2024²



Strong Tonies category growth in Q1 2025



Sleepy Friends portfolio is one of our **best performing IPs**



US tariffs

Flexible **production ramp up**depending on tariff
development

Figurine price adjustments are in place since May 1, 2025

Rest of world: UK and France drive growth - we have traction in both regions





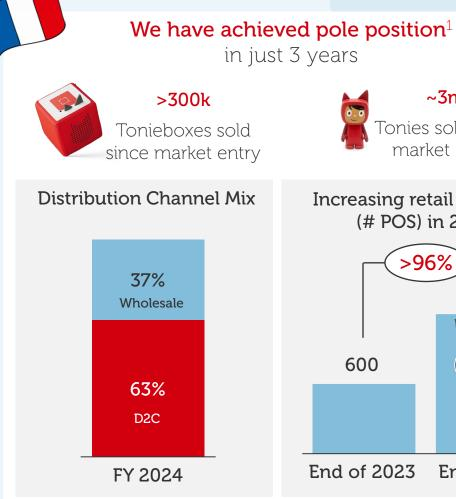
in mature market



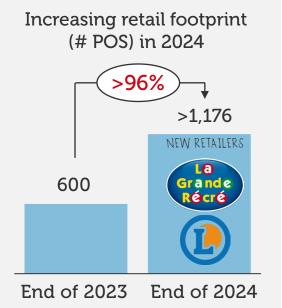


Distribution Channel Mix 41% Wholesale 59% D₂C FY 2024









¹ Google Search, Trends research

Rest of world: Launch success in ANZ continues...





Winner of Product of the Year 2024 and Product of the Year (Infant/Preschool)



We sold ~45k >300k Tor

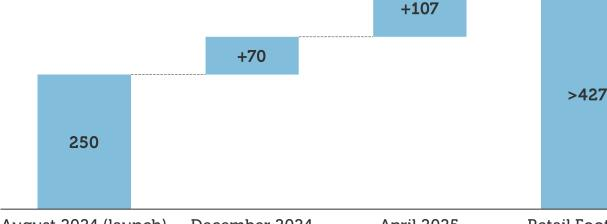
We sold ~45k Tonieboxes and >300k Tonies since launch

We also increased our
Tonies product range by
107% since launch



Significant increase in ANZ retail footprint POS development

(Aug 2024 – Apr 2025 in # of POS)



August 2024 (launch) December 2024

April 2025

Retail Footprint (end of April '25)









We are the 2nd largest dollar growth property & dollar growth corporate manufacturer within Preschool Toys in the US 2024





Preschool Toys in the US for 2024:

2



3

Property (Brand & Licensing)

Corporate Manufacturers

#2 tonies®

...by dollar growth

#2 I tonies

...by dollar growth

By dollar volume, tonies is the 6^{th} largest property and the 6^{th} largest corporate manufacturer within Preschool Toys in the US for 2024 – four years after launch.

Strong Q1 2025 growth in Tonies figurine category despite Easter business shift to Q2 2025



Tonies category details



Overall Tonies category grew by +26%¹ (+16.9m EUR) Q1 2025 vs. Q1 2024



Doubling down on own content: >40% of 68 new launches in Q1 2025 are own content Tonies



Strong expansion of Pocket Tonies portfolio (to >95 SKUs globally)



Highlights Q1: tonies x World Sleep Day – Our global Sleepy Friends portfolio is one of our best performing IPs





Key Facts & Insights

To celebrate World Sleep Day 2025, we launched a global Sleepy Friends brand campaign, introducing our brand-new Sleepy Ocean Tonies

4th

best performing IP in our portfolio in 2024, globally

Best

performing IP in the "sleep category"¹, globally

4.8/5

stars ¹ rating on average, globally

Improved

90%

of our customers' bedtime routine²





The Sleepy Friends portfolio includes 7 Tonies and 3 Night Light Tonies (Q1 2025)

Sleepy Forest



















Tariff environment remains highly volatile – our strong toolbox keeps us firmly on course



Apr 2: "Liberation Day" – incl. 46% tariffs on Vietnam, 20% on EU

Apr 4: Vietnam becomes first country to ask for negotiations with Trump

Apr 9: 90 days pause on reciprocal tariffs until July 9 – tariffs reset to 10%, except China

Apr 11: US raises China tariffs to 145% - China retaliates with 125%

May 12: China & US announce 90-day tariff pause at 30% until August 9

Jul 9: Expected end of 90-day tariff pause for all countries, except China

Aug 9: Expected end of 90-day tariff pause for China

Our toolbox at hand... Deep Dive

Sourcing Options

a diversified supply chain for box and attach (tonies, accessories)

Pricing Power

category creation and leadership allows price setting

Financial Flexibility

new syndicated loan and high cash reserves

Cost Optimization

continued improvement of unit economics - work with partners

US tariff update based on tonies' main sourcing footprint



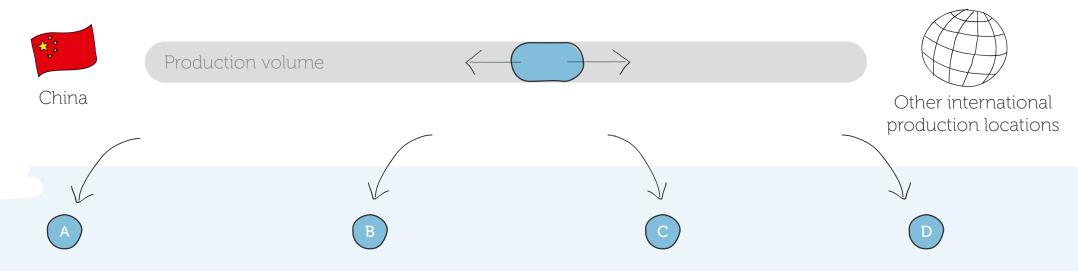


The situation with US tariffs has been volatile but eased notably since "Liberation Day".

We will further diversify our production set-up depending on tariff development - creating optionality



We have **created optionality** for our **core products:**



Toniebox production

We have already started producing in Vietnam before tariffs – full sourcing of boxes for US from Vietnam feasible

Figurine production

We have existing figurine production footprints outside China (e.g., Tunisia and Bosnia & Herzegovina) – and are evaluating with existing suppliers to ramp up capacities

Indirect sourcing

Materials are sourced from various countries outside
China

Strategic considerations

Next to tariff implications we will also **evaluate lead times and logistics costs** before shifting capacities

Figurine price increases are in place since May 1, 2025







Proactive and transparent communication

towards our customers end of April 2025 via different channels



Tariff impact partially mitigated

based on price increase for selected figurines



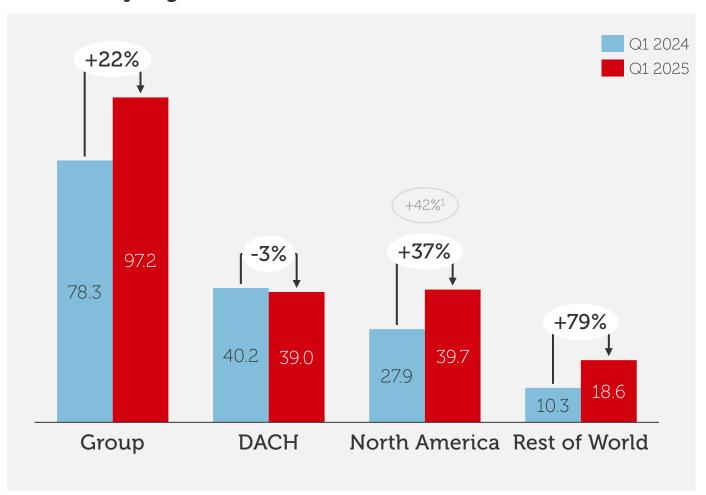
Our high-quality figurine standards

will be kept unchanged

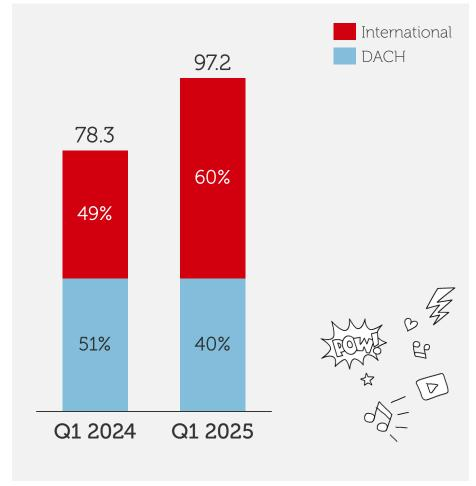
Q1 2025 revenue: growth driven by international expansion...



Revenue by region (nominal in EURm & growth rates in constant currency)



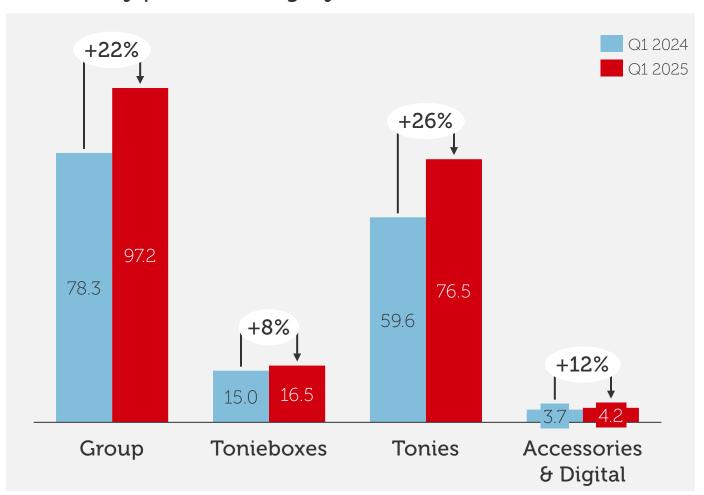
Revenue split



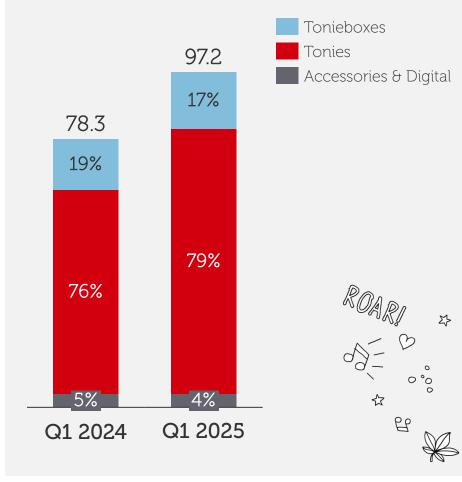
... with balanced growth across all categories



Revenue by product category (nominal in EURm & growth rates in constant currency)



Revenue split by product category



Guidance FY 2025: 2025 will be a great year for tonies BUT we still need visibility to provide a reliable guidance!



We have full confidence in our product and business...



- ✓ Global product market fit
- ✓ (Price) resilient category
- ✓ Multi-market exposure
- ✓ Profitable and cash generating
 - ✓ free cash flow breakeven
 - ✓ net profit breakeven
- Proven ability to deliver plan during macro turmoil (e.g., Corona, Ukraine, middle-east)

tonies will not provide a FY guidance today but as soon as prudently possible

... and a rich toolbox at hand...

Sourcing Options

a diversified supply chain for box and attach (tonies, accessories)

Pricing Power

category creation and leadership allows price setting

Financial Flexibility

new syndicated loan and high cash reserves

Cost Optimization

continued improvement of unit economics - work with partners

... that helps us to mitigate the impact!

Production in Vietnam running

Price adjustments on Tonies since May 1st

Full credit facilities available

Logistics costs further optimized



Key takeaways



Strong Q1 performance fully in line with expectations

International expansion with strong traction

Healthy Consumer Sentiment

We do not see a drop in consumer demand across regions

Tariff mitigation measures on track

We make full use of the toolbox available to us

Outlook coming soon

Will publish guidance as soon as we have sufficient visibility

FY 2024 Results



2024 has been a year full of business highlights



Our value levers:



Internationalization



Gross margin expansion



Own content/IP



Product/channel mix



Operating leverage



Delivered the expected strong Q4 performance, contributing to achievement of all FY targets as usual



North America has become our largest market within just four years of launch



Successful launch in Australia and New Zealand reinforces tonies' international expansion strategy







Expanded product portfolio with the successful launch of Clever Tonies, Lalalinos, and Book Tonies





Redefined sustainability efforts with new guidelines and first voluntary report publication











Strengthened the organization with senior executives, top talent incl. new US-based CXO Ginny McCormick

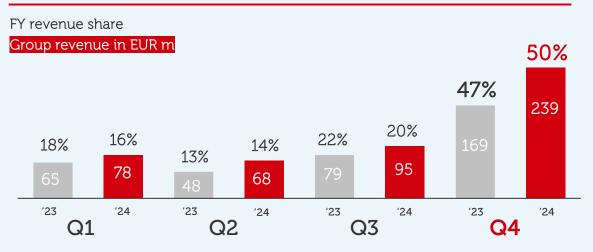
Scaling with demand: we have the institutional knowledge to accelerate growth in peak times



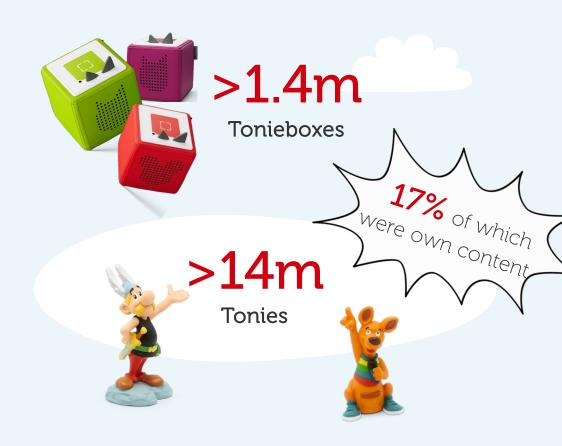
With a proven concept for scaling...

- ✓ Strong retail visibility
- ✓ Established D2C operations
- ✓ Warehouses stocked
- ✓ Focus on customer satisfaction

...we deliver commercial excellence during the most important time of the year, always



In Q4 2024 alone, we sold...



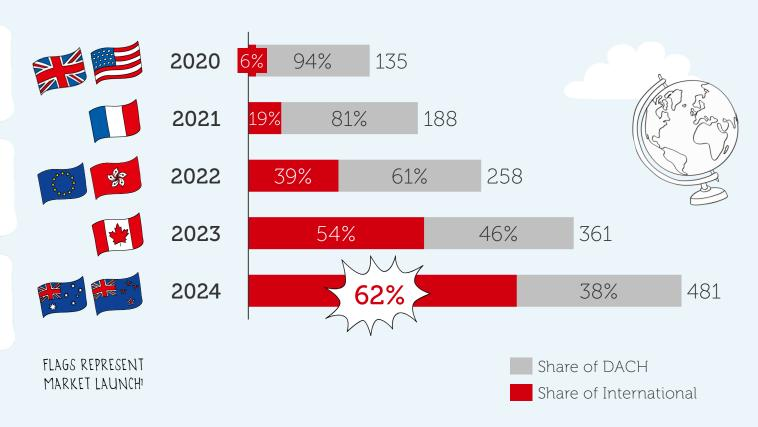
Truly international business: > 60% revenue outside of DACH



Profitable growth across all regions – we have a proven business blueprint

Core markets (e.g., DACH, UK) need **3-4 years to become profitable**

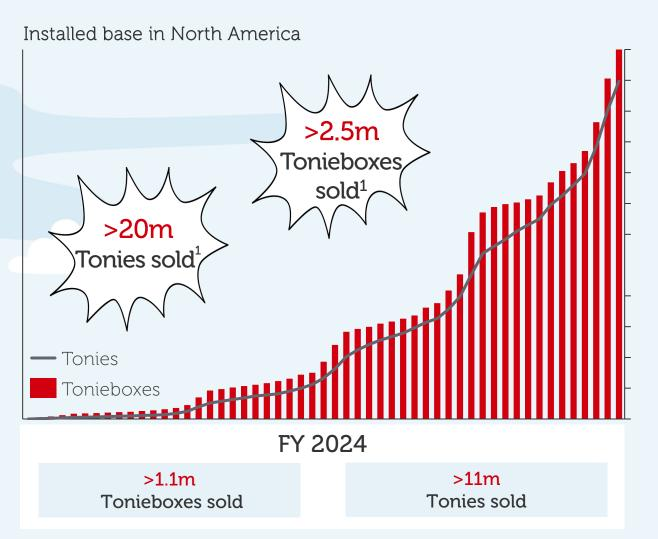
Products available in 28 countries drive business beyond core markets



Revenue (in EURm)

Just as planned: North America is our largest market now





~119% CAGR² - strong growth trajectory since launch

EBITDA breakeven in 2024, while growing revenue 50% yoy

Penetration still low – we still have major room to grow!

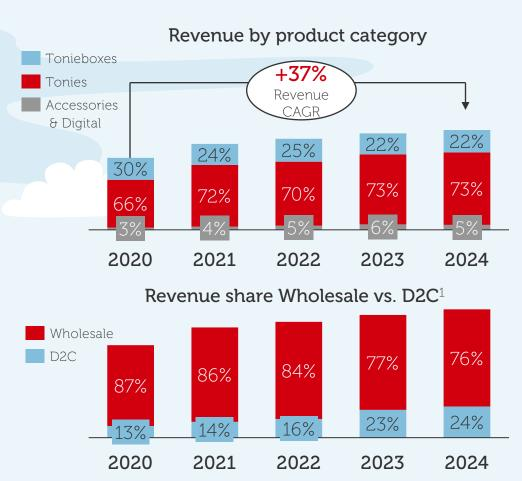
¹ Since launch in August 2020

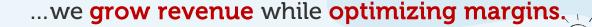
² Since first full fiscal year of operations in 2021

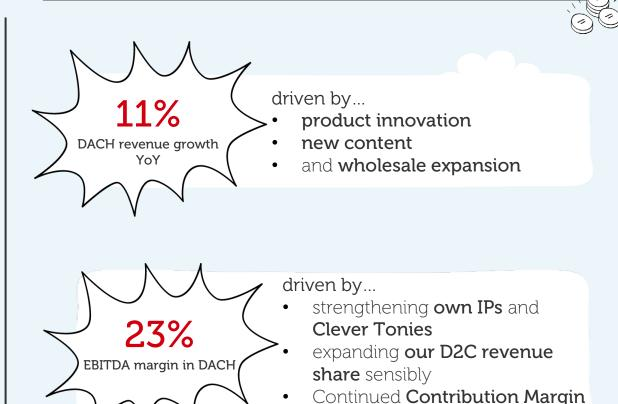
DACH: our proven "blueprint" for our core markets



Within a stable product and channel mix...







expansion

Rest of World: Wherever we are, we are successful – strong growth continues in all markets











- Largest ever launch portfolio
- Winner of Product of the Year 2024 and Product of the Year (Infant/Preschool)





Expansion of UK market

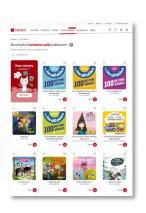
- Record year-over-year POS growth to 2.230
- Winner of an ARIA award with morning podcast "Today with tonies"
- Successful launch of Clever and Book **Pocket Tonies**



Strong growth in France

- Established as the #1 audio platform for kids in a competitive market
- Launch of online audio library
- POS presence up to 1,028 strongest YoY growth since launch.





Product innovation: Customer excitement delivered - strong demand for our own franchises and Pocket Tonies



Own IPs strengthen our content platform...

tonies® originals



Lalalinos

- LALAUNOS
- Successfully launched in DACH with strong early demand
- Designed for **scalable growth** across categories and content formats

Sleepy Friends



- Own franchise became **Top 5 global best-selling IP** within 18 months
- Nightlight outperformed strong demand for Sleepy Friends Tonies

...and **new products** expand consumer groups

Pocket Tonies



Clever Tonies



- Educational content for kids 5+
- Strong partnerships with key brands
- Checker Tobi set is tonies' top-selling product globally

Book Tonies



- Long-form audiobooks for 5+, increasing customer lifetime value
- Launched in US & UK, DACH to follow in 2025

Sustainability: Our new vision – filled with life





"Listen, learn, and grow responsibly"



Refining our sustainability strategy and assessing our current position to create transparency and establish a **solid foundation for future improvements**.



We are happy to voluntarily publish **tonies' first sustainability report**, guided by the Corporate Sustainability Reporting Directive (CSRD)/ European Sustainability Reporting Standards (ESRS).



Going forward, we will build on this foundation to live up to our vision.

Building a more sustainable tonies: Implementing eco-friendly materials and Circular Economy principles

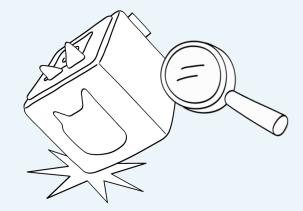


Bio-Circular Materials

- Ever since conception, the housing of all **Pocket Tonies** is made with a material based on up to 50% bio-circular feedstocks*.
- To further advance tonies' efforts, we will transition to using a material based on up to 94% bio-circular feedstocks*.



Clever Tonies



Launch of Toniebox Repair Offer

- In 2024, we launched the **Toniebox Repair Service** in the DACH region.
- The service focuses on **repairing key components** of the Toniebox, to extend lifespans, minimize waste, and help customers to preserve their listening experience sustainably.
- In 2024, >13,000 repairs were carried out

Major financial milestones achieved in FY 2024



Revenue

EUR 481m

DACH: EUR 184m (+11%)

North America: EUR 210m (+50%)

YoY: +33%

ROW: EUR 86m (+57%)

Growth driven by international markets, particularly North America, and continued very strong growth in the established **DACH region**. North America becoming tonies largest market in year 4 after launch

62% share int. business

Adj. EBITDA¹/ EBITDA margin

7.5% / 7.0%

Improvement in adjusted EBITDA driven by operating leverage and higher gross margin; only adjustments for share-based payments – spread substantially narrowed

+4.6pp

Free cash flow

EUR 33m

YoY: +EUR 38m

FCF break even achieved through higher profitability and more efficient working capital management – substantial improvement YOY and since IPO overall

EUR **107m** cash available²

Other

23.1% DACH, 2.5% North America, 2.6% ROW EBITDA Margin

Net income break even for the first time. Segment reporting DACH with substantially higher EBITDA margin (23%) YOY and North America turning positive



P&L: Key numbers and margins (adjusted)



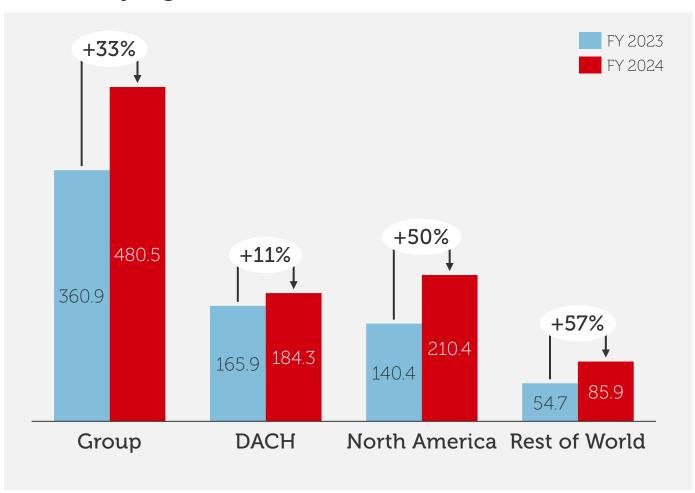
	FY 2024		FY	2023		+/-	
	EURm	% of revenue	EURm	% of revenue	EURm	pp	
Revenue	480.5	100.0%	360.9	100.0%	119.6	-	
COGS	-182.2	-37.9%	-138.5	-38.4%	-43.7	+0.5pp	
Gross profit	298.4	62.1%	222.4	61.6%	75.9	+0.5pp	
Licensing costs	-54.9	-11.4%	-36.3	10.1/0)ne-off ffect of	-1.4pp	
Gross profit after licensing costs	243.5	50.7%	186.1		~0.9pp 57.4	-0.9pp	
Fulfilment	-77.7	-16.2%	-58.8	-16.3%	-18.8	0.1pp	
Contribution profit	165.9	34.5%	127.3	35.3%	38.6	-0.7pp	
Marketing	-41.5	-8.6%	-29.7	-8.2%	-11.8	-0.4pp	
SG&A	-107.4	-22.4%	-98.5	-27.3%	-9.0	(+4.9pp)	
Personnel	-53.7	-11.2%	-48.6	-13.5%	-5.1	+2.3pp	
OPEX	-53.8	-11.2%	-49.9	-13.8%	-3.8	+2.6pp	
Own work capitalized	1.6	0.3%	1.4	0.4%	0.2	-0.1pp	
Other result	14.9	3.1%	8.1	2.3%	6.8	+0.9pp	
EBITDA	33.5	7.0%	8.7	2.4%	24.8	+4.6pp	
Adjusted EBITDA	36.1	7.5%	14.4	4.0%	21.7	+3.5pp	

Note: Numbers are unaudited

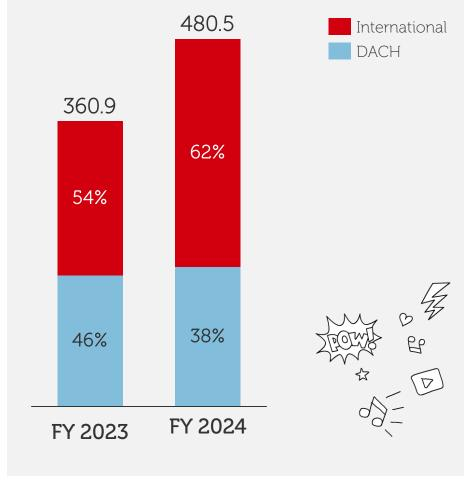
FY 2024 revenue: Double digit growth in all regions...



Revenue by region (in EURm)



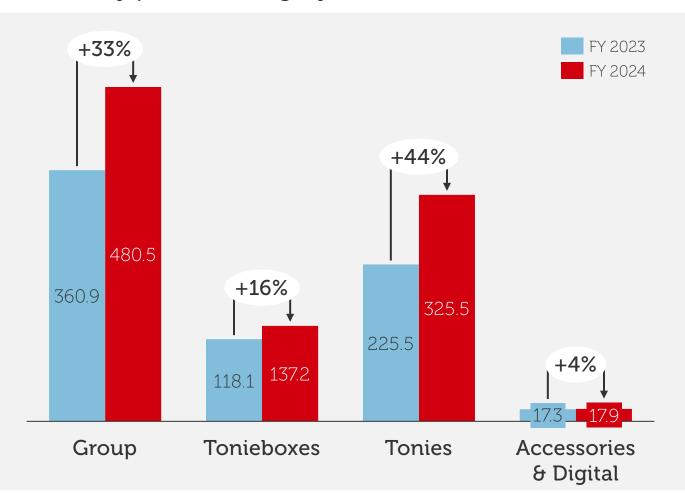
Revenue split



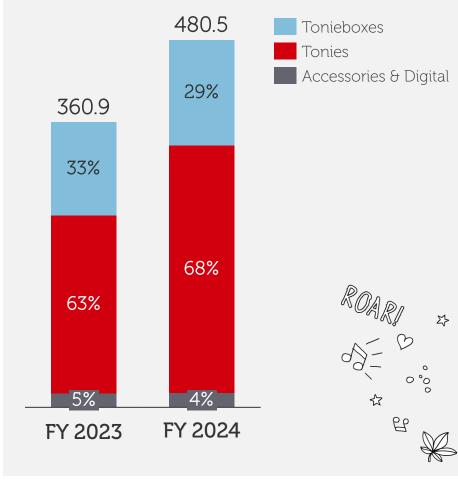
... with balanced growth across all categories



Revenue by product category (in EURm)



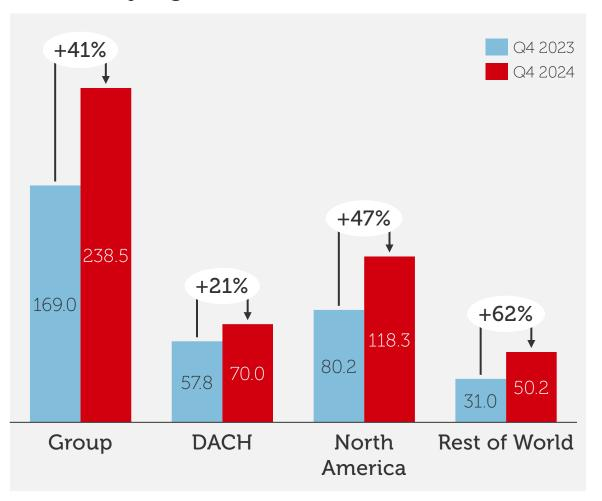
Revenue split by product category



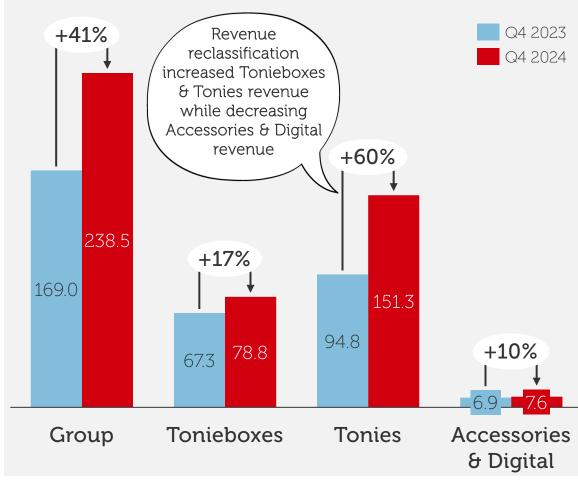
Q4 2024 revenue: accelerated growth led by North America



Revenue by region (in EURm)



Revenue by product category (in EURm)



Segment Reporting: All regions with positive EBITDA – "blueprint" DACH shows strong profitability improvement



in EURm	DACH	North America	Rest of World	Total operating segments	Corporate headquarters	Reconciliation	tonies group ¹
Revenue (external)	184.3	210.4	85.9	480.5	0	0	480.5
Licensing costs	-27.6	-23.4	-9.0	-60.1	5.2	0	-54.9
Contribution margin	38.3%	30.0%	29.6%	33.1%	-	-	34.5%
EBITDA	42.6	5.3	2.2	50.1	-10.1	-6.6	33.5
EBITDA margin 2024	23.1%	2.5%	2.6%	10.4%	-	-	7.0%
EBITDA margin 2023	16.3%	-3.2%	-8.7%	4.9%	-	-	2.4%

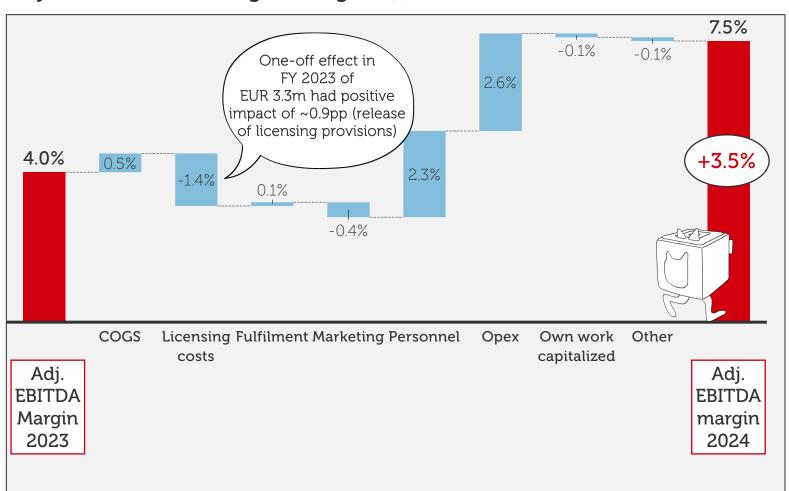
- DACH: Increase vs. FY 2023 our established market **highly profitable** with 23.1% EBITDA margin
- North America: Increase vs FY 2023 our largest market has turned profitable as promised
- ROW: Increase vs. FY 2023 turned profitable despite continued investments into expansion
- Corporate Headquarters: **HQ functions** e.g., accounting, taxes, legal, strategy, IT...

Notes and definitions: Operational segments: Results are based on the respective local GAAP; Reconciliation: IFRS adj. and special exceptional/items not allocated to segment,

Adjusted EBITDA: margin has grown notably in 2024



Adjusted EBITDA margin bridge (in pp)



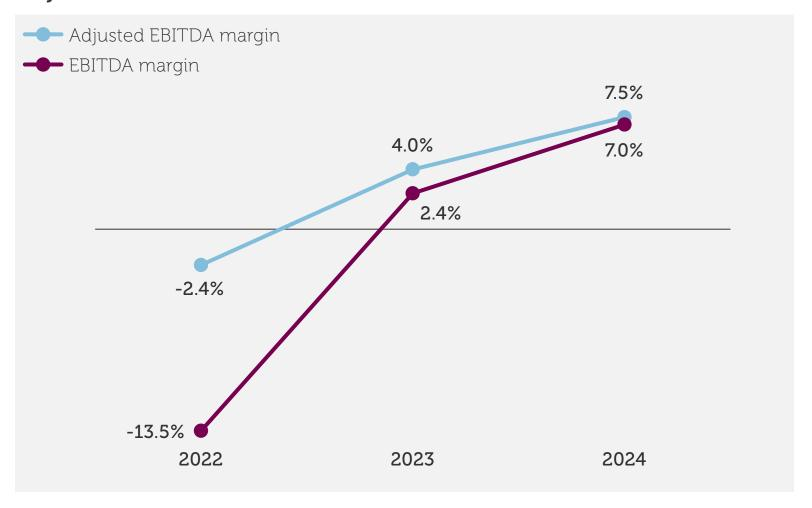
- COGS improvement driven by better sourcing
- Licensing costs higher due to positive one-off effect of EUR 3.3m in FY 2023, which resulted from the release of licensing provisions
- Fulfilment on prior year level with slightly lower D2C share in channel mix due to disproportionate US wholesale expansion
- Marketing only slightly up due to country mix effects; reflects increased brand awareness, operational excellence, growing retail footprint and WOM¹
- **Personnel** shows strong operating leverage
- Opex notably down versus prior year, which was impacted by selected one-time effects incl. legal costs, provisions and external services
- Own work capitalized and Other on previous year level

Note: Numbers are unaudited I 1 Word of mouth tonies®

Adjusted EBITDA vs. EBITDA: Narrowing the spread over time



Adjusted EBITDA vs. EBITDA



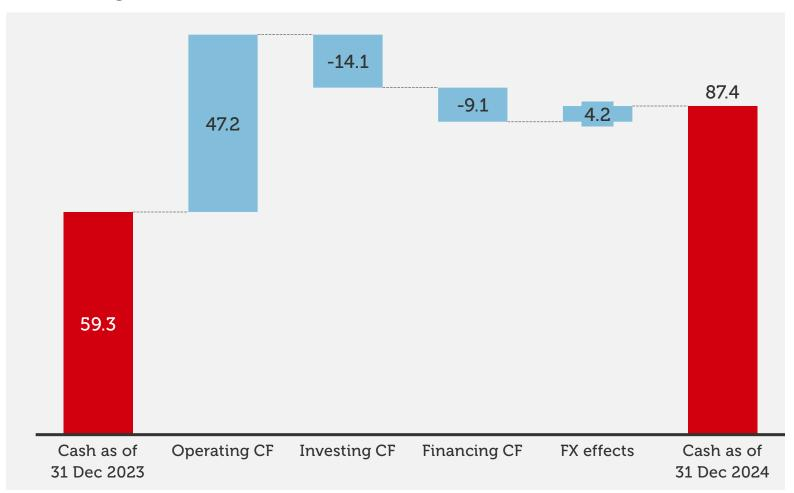
EBITDA historically adjusted for:

- o share-based compensation
- o own software development
- o special projects and bonuses
- o costs & effects related to IPO
- Fewer adjustments over time: since FY 2023 only adjustments for share-based compensation
- Sustained trend: Moving forward, gap between adjusted EBITDA and EBITDA is expected to remain narrow

Cash: Strong operating performance led to high cash levels at year-end



Cash bridge (in EURm)

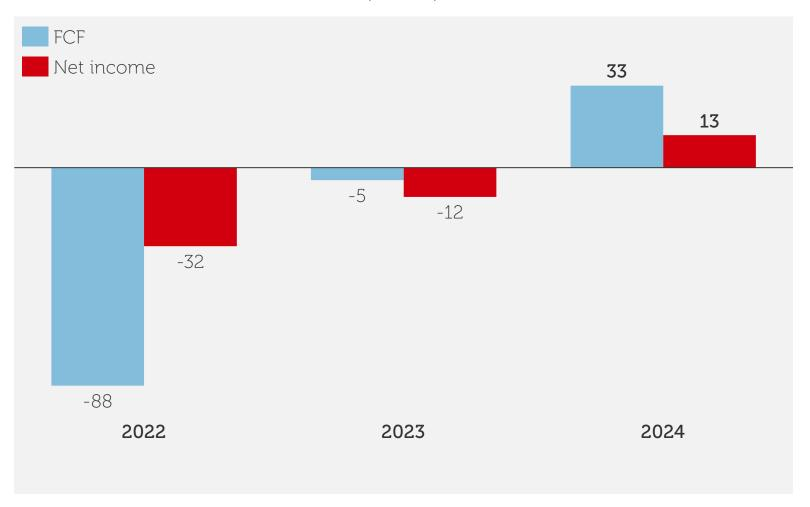


- Operating CF notably up due to increased profitability and more efficient working capital management
- Investing CF mainly for manufacturing tools, product-related expenses, own content production and software
- **Financing CF** mainly driven by repayments of borrowings
- In addition to EUR 87m cash, around EUR 20m unused credit lines were available at year-end, bringing total cash available to around EUR 107m

Free cash flow & Net income: we turn breakeven & positive, marking major milestones for tonies



Free cash flow and Net income (in EURm)



Key drivers of break-even:

- Revenue growth driven by regional and product expansion
- Margin expansion through improved gross margin and operating leverage
- Working capital improvements Better cash collection, inventory optimization, and payment efficiencies
- Capex discipline more efficient capital allocation leading to stronger free cash flow

Financing: Improved syndicated loan facility secures further growth path and de-risks potential macro economic turmoil



Significantly better financing			Through fantastic partners		
	OLD	NEW!			
Credit volume	EUR 30m	EUR 60m	COMMERZBANK		
Top-up option	EUR 10m	EUR 50m	DZ BANK Die Initiativbank K C C C C C C C C C C C C C C C C C C		
Seasonal facility	-	EUR 25m	®		
Total	EUR 40m	EUR 135m	CITI		

- Strong consortium of top tier banks
- Global top tier bank Citi joining proves global interest in tonies
- Significant extension of the credit volume clearly signals ongoing confidence in business model
- Extension of working capital programs
- Further strengthening of the group's financials reduced financing costs

Guidance FY 2025: 2025 will be a good year for tonies BUT we need visibility to provide a reliable guidance!



Today (April 10, 2025)

- We are publishing our results in unprecedented times of:
 - Unexpected, high tariffs in the US
 - Retaliation, threats and counter actions by several stakeholders
 - Potential "deals" signed shortly
 - Volatile capital markets
 - Unclear economic outlook
- The situation is dynamic, changing on a daily basis
- tonies has a track record for a reliable guidance

We have full confidence in our product and business...



- ✓ Global product market fit
- ✓ (Price) resilient category
- ✓ Multi-market exposure
- Profitable and cash generating
 - ✓ free cash flow breakeven
 - ✓ net profit breakeven
- ✓ Proven ability to deliver plan during macro turmoil (e.g., Corona, Ukraine, middle-east)

... and a rich toolbox at hand that we will use!

Sourcing Options

a diversified supply chain for box and attach (tonies, accessories)

Pricing Power

category creation and leadership allows price setting

Financial Flexibility

new syndicated loan and high cash reserves

Cost Optimization

continued improvement of unit economics - work with partners







Business priorities for H1 2025



Our value levers:



Internationalization



Gross margin expansion



Own content/IP



Product/channel mix



Operating leverage





Deliver on Easter as a key commercial moment – this year in Q2 vs. Q1 in 2024

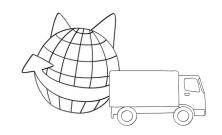


Further expand proprietary content portfolio, including new Sleepy Friends and additional IPs





Further accelerate successful international expansion with focus on core markets



Mitigate impacts from tariffs to the best possible extent



Prepare for what's coming next

Key takeaways

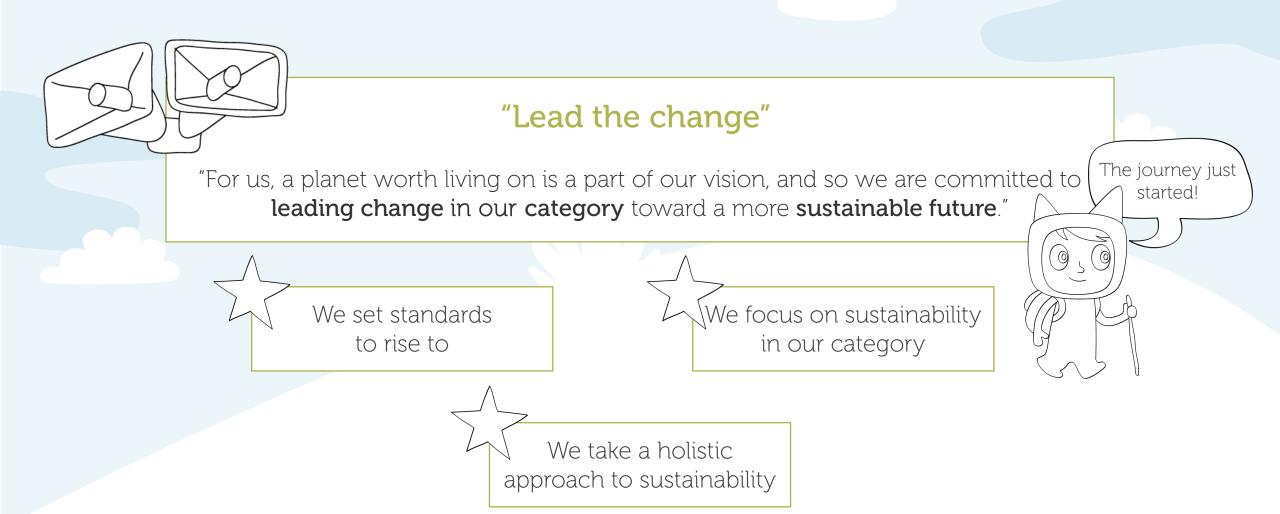


- We delivered a positive Free cash flow and Net income, fully validating our profitgenerating business model and keeping a key promise from the IPO
- We built **North America into our largest market** as planned
- We've secured funding for future growth with the backing of global and US top-tier lenders
- We grew revenues by double-digits while breaking even on EBITDA in all markets
- We turn new launches and own IPs into key growth drivers customers can't wait for new tonies products
 - Global tariff environment is highly challenging, but we have the strength and strategy to manage it effectively and will provide guidance as soon as we have sufficient visibility

Sustainability



Sustainability: We want to lead the change in our category



Sustainability starts with our product – the Toniebox is a

sustainability cornerstone





148x more play time than an average gifted toy**




Educates generations

every 2nd child in DACH owns a Toniebox*



Conscious content

Raising awareness for endangered species with "Conservation Crew"-Tonies





No screen-time

contributes to physical and mental well-being



Encourages independence

can already be operated by very young children

^{*}Penetration rates based on assumed 6 years average lifetime

^{**} Source: tonies DACH data 2022, Attest Survey September 2022

Our sustainability goals have four pillars related to the ESG areas: Planet, Play, People, Principles







Governance

Planet

We take increasing responsibility in measuring and reducing the environmental impact of our products and operations



We prioritize strong and longlasting relationships with employees and suppliers and hold up non-negotiable standards Visit our new website for more information!



Play

We aim to have a positive impact on the next generation promoting consciousness, minimizing screen time, and encouraging independence

Principles

We engage in ongoing evaluation of internal systems, processes and policies and fulfill reporting requirements

Example: Our "Planet" goals translate into concrete actions





Materials

Implementation of biobased or recycled materials in all tonies products



CO₂ reduction

Reduction of CO₂-emissions via optimization of operations





Packaging

100% recyclable or reusable packaging for Tonies and Tonieboxes



Waste management

Reduction of waste to landfill from production and operations



Circular concepts

Expansion of "preloved" concept into additional geographies and products



All information within these slides is strictly confidential and can only be handed over or published to third persons with the prior written consent of tonies SE.

These slides contain forward-looking statements

Certain statements included in this document are forward-looking statements. Forward-looking statements can typically be identified by the use of words such as "expects". "may". "will". "could". "should". "intends". "plans". "predicts". "envisages" or "anticipates" or other words of similar meaning. These forward-looking statements are based upon current expectations and assumptions regarding anticipated developments and other factors affecting the tonies SE. They are not historical or current facts. nor are they guarantees of future performance.

Disclaimer

By their nature, forward-looking statements involve several risks, uncertainties and assumptions that could cause actual results or events to differ materially from those expressed or implied by the forward looking statements. These risks, uncertainties and assumptions could adversely affect the outcome and financial effects of the plans and events described in this document. These forward-looking statements speak only as of the date of this announcement. Except as required by any applicable mandatory law or regulation, the tonies SE expressly disclaims any obligation or undertaking to release publicly any updates or revisions to any forward-looking statements contained in this document to reflect any change in the tonies SE's expectations with regard thereto or any change in events, conditions or circumstances on which any such forward-looking statements are based. Neither tonies SE nor any other person accepts any responsibility for the accuracy of the opinions expressed in this document or the underlying assumptions.



Thank you!



© tonies SE 2024